

# Employee Retirement Plan Balanced Fund

## Fund update for the year ended 30 June 2020

This fund update was first made publicly available on 28th September 2020.

## What is the purpose of this update?

This document tells you how the Balanced Fund (Fund) has performed and what fees were charged. The document will help you to compare the Fund with other funds. As Trustee of the Employee Retirement Plan, Public Trust prepared this update in accordance with the Financial Markets Conduct Act 2013. This information is not audited and may be updated.

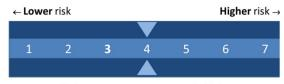
#### Description of this fund

The Fund has a target asset allocation of 55% to growth assets and 45% in income assets. The Fund's investment objective is to exceed inflation by an average of at least 2.25% per annum over a minimum seven-year period. The Fund may be suitable for investors who want to achieve slightly higher returns than those expected from investing in the Stable option. Investors need to be comfortable with moderate fluctuations in returns.

| Total value of the fund         | \$348,089,965.98 |  |
|---------------------------------|------------------|--|
| Number of investors in the fund | 7108             |  |
| The date the fund started       | 30 August 2002   |  |

### What are the risks of investing?

Risk indicator for the Fund



 $\leftarrow \text{Potentially } \textbf{lower} \text{ returns} \quad \text{ Potentially } \textbf{higher} \text{ returns} \rightarrow$ 

The risk indicator is rated from 1 (low) to 7 (high). The rating reflects how much the value of the fund's assets goes up and down. A higher risk generally means higher potential returns over time, but more ups and downs along the way.

To help you clarify your own attitude to risk, you can seek financial advice or work out your risk profile at sorted.org.nz/tools/investor-kickstarter.

Note that even the lowest category does not mean a risk-free investment, and there are other risks that are not captured by this rating.

This risk indicator is not a guarantee of a fund's future performance. The risk indicator is based on the returns data for the five-year period to 30 June 2020. While risk indicators are usually relatively stable, they do shift from time to time. The risk indicator will continue to be updated in future fund updates.

General risks associated with investing in the Fund include:

Investment portfolio and asset class risk: The Fund will be subject to the particular risks applying to the types of assets in which the Fund invests.

Market risk: Returns on the Fund's investments will be affected by the performance of investment markets generally.

Market performance is affected by supply and demand, economic, technological, political, tax and regulatory conditions as well as market sentiment.

Currency risk: Where the Fund invests outside of New Zealand, its returns will be affected by movements between the New Zealand dollar and other currencies. Some currency risk is mitigated by hedging the overseas currency. Interest rate risk: The Fund's market value includes fixed income securities which can change due to changes in interest rates. Relatively small changes in interest rates can significantly impact the market value of fixed income assets.

## How has the fund performed?

|  | Average over past<br>5 years | Past year |
|--|------------------------------|-----------|
| Annual return  | 5.08%                        | 2.07%     |
| (after deductions for charges and tax)                                 |                              |           |
| Annual return  | 6.24%                        | 2.67%     |
| (after deductions for charges but before tax)                          |                              |           |
| Market index annual return (reflects no deduction for charges and tax) | 6.35%                        | 2.78%     |

The market index return is the strategic asset allocation weighted benchmark index return, where the benchmark indices are defined in the Plan's statement of investment policy and objectives (SIPO), which can be viewed on the schemes register at <a href="disclose-register.companiesoffice.govt.nz">disclose-register.companiesoffice.govt.nz</a>.



This shows the return after fund charges and tax for each of the last 10 years ending 30 June. The last bar shows the average annual return for the past 10 years, up to 30 June 2020.

Important: This does not tell you how the Fund will perform in the future.

## What fees are investors charged?

Investors in the Fund are charged fund charges. In the year to 30 June 2020 these were:

|   | % of net asset value |
|---|----------------------|
| Total fund charges                          | 0.78%                |
| Which are made up of-                       |                      |
| Total management and administration charges | 0.78%                |
| Including -                                 |                      |
| Manager's basic fee                         | 0.03%                |
| Other management and administration charges | 0.75%                |
| Total performance-based fees                | 0.00%                |
| Other charges                               |                      |
| Standard administration fee <sup>2</sup>    | \$24.26              |

Investors may also be charged individual action fees for specific actions or decisions (for example, for withdrawing from or switching funds). For more information, see the 'Charges' section in the Plan's Member Booklet available at <a href="mailto:secure.superfacts.com/public/trss/documents.tpz">secure.superfacts.com/public/trss/documents.tpz</a>.

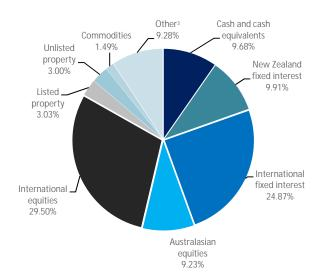
Small differences in fees and charges can have a big impact on your investment over the long term.

## Example of how this applies to an investor

Mary had \$10,000 in the Fund at the start of the year and did not make any further contributions. At the end of the year, Mary received a return after fund charges were deducted of \$267.00 (that is 2.67% of her initial \$10,000). Mary paid \$24.26 in other charges. This gives Mary a total return after tax of \$182.74 for the year.

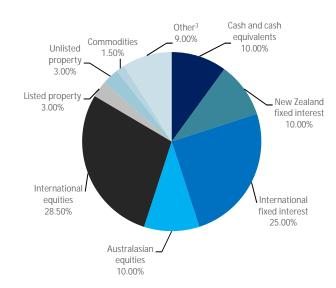
#### What does the fund invest in?

Actual investment mix
This shows the types of assets that the Fund invests in.



## Target investment mix

This shows the mix of assets that the Fund generally intends to invest in.



Top 10 investments

|    | Asset name   | % of fund net assets | Туре                                 | Country     | Credit rating |
|----|--|----------------------|--------------------------------------|-------------|---------------|
| 1  | AMP Capital Investors NZ Cash                                |                      |                                      |             |               |
|    | Fund   | 9.12%                | Cash and cash equivalents            | New Zealand | NA            |
| 2  | Robeco Global Credit Fund                                    | 2.99%                | International fixed interest         | Australia   | NA            |
| 3  | First State Investments Global<br>Listed Infrastructure Fund | 1.87%                | Other <sup>3</sup>                   | New Zealand | NA            |
| 4  | Fisher & Paykel Healthcare<br>Corporation Limited            | 1.53%                | Australasian equities                | New Zealand | NA            |
| 5  | THE A2 MILK COMPANY<br>LIMITED                               | 1.34%                | Australasian equities                | New Zealand | NA            |
| 6  | NEW ZEALAND GOVERNMENT<br>BOND 5.5% 15/04/2023               | 1.27%                | New Zealand fixed interest           | New Zealand | AA+           |
| 7  | Aviva Investors Multi-Strategy<br>Fixed Income Fund          | 1.23%                | International fixed interest         | Australia   | NA            |
| 8  | NEW ZEALAND GOVERNMENT<br>BOND 3.5% 14/04/2033               | 1.06%                | New Zealand fixed interest           | New Zealand | AA+           |
| 9  | BNP Paribas US Dollar Account                                | 1.00%                | International equities United States |             | NA            |
| 10 | NEW ZEALAND GOVERNMENT<br>BOND 0.5% 15/05/2024               | 0.94%                | New Zealand fixed interest           | New Zealand | AA+           |

The total value of the above assets is 22.34% of the net asset value of the Fund.

## Currency hedging

Currency hedging can apply to some of the asset classes the Fund invests in. The level of currency hedging for global shares is managed between 0% and 100%, and may change over time depending on the investment manager's view of the relative strength or weakness of the New Zealand dollar. Other global assets classes (global fixed interest and real assets) target a 100% net-of-tax hedge to the New Zealand dollar. For more information, refer to the Plan's SIPO available on the schemes register at disclose-register.companiesoffice.govt.nz.

## Key personnel

| Name                       | Current position  | Time in current position | Previous position  | Time in previous position |
|----------------------------|---|--------------------------|--|---------------------------|
| Adam McKenzie              | Head of Wealth, Mercer (N.Z.) Ltd   | 1 year and<br>3 months   | Sales Leader, Institutional<br>Wealth, Mercer Australia                        | 9 years and<br>0 Months   |
| Ronan McCabe <sup>4</sup>  | Head of Portfolio Management,<br>Delegated Solutions Pacific,<br>Mercer Australia (Pty) Ltd | 1 year and<br>7 months   | Senior Investment Manager - Ireland Strategic Investment Fund (ISIF)           | 3 years and<br>7 months   |
| Andrew Hughes <sup>5</sup> | General Manager, Corporate<br>Trustee Services, Public Trust                                | 1 year and<br>2 months   | Managing Director, Capital<br>Servicing Co. Ltd.                               | 10 years and<br>0 months  |
| Ireen Muir                 | Head of Client Services, Corporate<br>Trustee Services, Public Trust                        | 2 years and<br>5 months  | Senior Manager Client<br>Services, Corporate Trustee<br>Services, Public Trust | 6 years and<br>5 months   |
| Martyn Ogilvie             | Manager Client Services,<br>Corporate Trustee Services,<br>Public Trust                     | 1 year and<br>7 months   | Senior Trust Officer,<br>Corporate Trustee Services,<br>Public Trust           | 18 years and<br>8 months  |

#### Further information

You can also obtain this information and some additional information from the offers register at <u>disclose-register.companiesoffice.govt.nz.</u>

#### **Notes**

- 1. The Fund's returns are shown after deductions for fund charges and tax. The market index returns are before any deductions for fund charges and tax.
- 2. The standard administration fee is deducted monthly per member. It is calculated on a sliding scale and averaged across all members.
- 3. Other includes investments in global infrastructure assets (listed and unlisted).
- 4. Ronan McCabe has not been named in a previous fund update for the fund.
- 5. Andrew Hughes has not been named in a previous fund update for the fund.